

ITALMOBILIARE INVESTMENT HOLDING

COMPANY PRESENTATION

NOVEMBER 2024

Italmobiliare: Overview

ESG approach

Investment Portfolio

Focus on portfolio companies

Exits

Closing remarks

"Italmobiliare Investment Holding owns and manages a diversified portfolio of investments in excellent Italian mid-sized companies with a strategic vision based on a financial and industrial history that goes back over 150 years"

VISION

Italmobiliare intends to be a reference partner for entrepreneurs and managers willing to accelerate and enhance their long-term growth plans and actively contribute to global challenges, creating sustainable, innovative, more competitive and resilient businesses

MISSION

Italmobiliare plays a proactive role in the process of growth and enhancement of its portfolio companies by promoting their development, internationalisation and innovation with an effective governance and risk management model, and full ESG integration at all stages of investing

INVESTMENT STRATEGY

FOCUS

Focus on Italian champions operating in resilient industrial, services and consumer sectors with strong brands, distinctive capabilities, and international presence

Flexible approach on investments, usually focused on entrepreneurs skills and talent

VALUE CREATION AND NETWORK Contribution to value creation of portfolio companies with **strategic and financial support for organic and M&A growth**, as well as identification of **synergies** between portfolio companies and Italmobiliare itself

Private equity investments provide Italmobiliare and its direct investee companies a **global footprint** for business opportunities

ESG DRIVEN

Italmobiliare participate to the Science Based Targets Initiative (SBTi), committing to set emission reduction targets in line with the net-zero scenario and is committed on improving the ESG positioning of its portfolio companies leveraging its industrial heritage and governance expertise as a listed holding

- Investment holding since 1946
- Majority shareholder: Pesenti family, active in the Italian business community for over 150 years
- Focus on equity investments on Italian mid-sized companies
- NAV: Euro 2.1 bn or Euro 50.6 per share⁽¹⁾,
- Increase in NAV since end of 2017: Euro 0.95 bn, of which Euro 0.37 bn of dividends paid out to shareholders
- Listed on Euronext STAR segment of Borsa Italiana
- Market cap: approx. Euro 1.15 bn⁽²⁾
- Total shareholders return last 5 years: 44%⁽²⁾
- Ordinary dividend of Euro 0.80 per share (2.9% yield)⁽³⁾
- Extraordinary dividend of Euro 2.20 per share(3)

⁽¹⁾ As of September 30, 2024, net of treasury shares

⁽²⁾ As of November 6, 2024, share price of Euro 27.2 per share, net of treasury shares

⁽³⁾ Dividend for 2023 results paid in May 2024, based on share price on November 6, 2024

Our History

Since 2017 invested in 11 portfolio companies and executed 4 major exits

Italcementi, founded in 1864, carves out into newly created Italmobiliare the non-building materials

In 1979 Italmobiliare acquires the control of Italcementi and in 1980 is listed on the Milan Stock Exchange

1979

Italcementi acquires Ciments Français becoming a world leading player in the cement industry

1992



1993-2005

Portfolio diversification







Sale of Italcementi for a mix of cash and assets incl. Italgen, BravoSolution and HeidelbergCement shares

2016







Conversion of Italmobiliare saving shares Acquisition of Clessidra SGR

% CLESSIDRA

related assets

1946

2020

Acquisition of a 80% stake in Officina

Profumo-Farmaceutica di Santa Maria Novella

Adherence to UN Global Compact

Acquisition of 30% of Autogas Nord (now

2019

AGN Energia) and 80% of Capitelli Acquisition of 92.5% of Casa della Salute (now CDS) and 60% of Callmewine





Sale of stake in Jaggaer

Cancellation of 90% of treasury shares Listing on STAR segment of Borsa Italiana

Purchase of 60% of Caffè Borbone and 39% of ISEO

2018





Share buy back for €100m

2017

Purchase of 40% of Tecnica Group



Sale of BravoSolution and acquisition of a stake in Jaggaer

JAGGA=R

2021

2022

2023

2024

Exit from the food plastic packaging sector by disposing Sirap Group's assets

Increased stake in Officina Profumo-Farmaceutica di Santa Maria Novella to 100%

Acquisition of a 19,99% stake in Bene Assicurazioni and 100% of SIDI Sport





Distributed €59m of ordinary and extraordinary dividend

Sale of investment in Florence Group

Participation to the Science Based Targets Initiative (SBTi), committing to set emission reduction targets in line with the net-zero scenario

In February sale of investment in AGN Energia

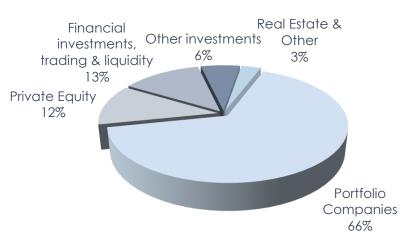
Distributed €127m of ordinary and extraordinary dividend





Italmobiliare is an investment holding with a diversified NAV of Euro 2.1 bn

NAV Euro 2.1 bn



PORTFOLIO HIGHLIGHTS



Private Equity Funds (12%)

Other investments (6%)

% CLESSIDRA









and others...

ARGEA





and others...

Liquidity and financial assets (13%)

Italmobiliare total return 2018 – 1H 2024

Generated Euro 0.95 bn of additional NAV of which Euro 0.37 bn distributed to shareholders

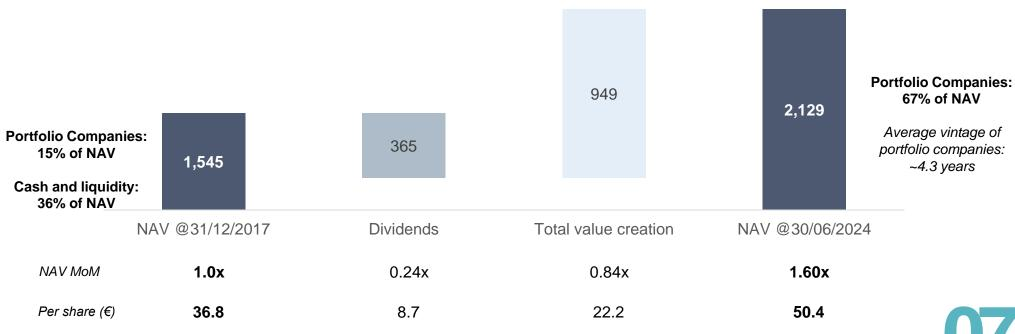
In the period 2015-2017 Italmobiliare divested nearly Euro 2.0 bn of assets (Italcementi, BravoSolution, Finter Bank and HC shares) and distributed cash (dividend and buy back) and Heidelberg Materials shares for approx. Euro 680 m

Since 2018 Italmobiliare:

- Divested Euro 780 m of direct assets and invested Euro 640 m on Portfolio Companies (Euro 700 m including Tecnica)
- Distributed dividends for Euro 365 m
- Increased its NAV by almost Euro 584 m net of dividends distribution

Total NAV value creation for shareholders: Euro 950 m or Euro 22 per share (IRR 8.0%; MoM 1.6x)

Data in Euro m





Note: NAV net of treasury shares

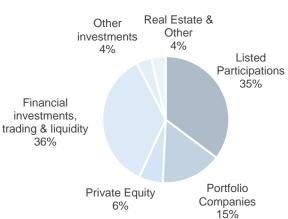
Net Asset Value development

Over the past 5 years achieved transition towards target capital allocation



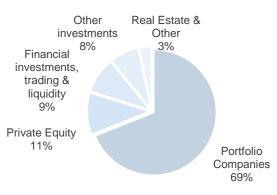


December 31, 2017



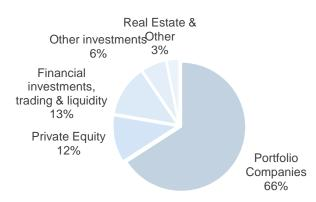
€2,201 m

December 31, 2023



€2,141 m

September 30, 2024



TARGET ALLOCATION

Fin	ancial investments, trading & liquidity ~10%
	Private Equity ~10%
	Other assets ~10%
	Portfolio Companies ~70%

NAV Discount	35%
NAV per Share	36.8€
NAV	1,545
Real Estate & Other	58
Other investments	59
Financial investments, trading & liquidity	549
Private Equity	95
Listed Participations ⁽¹⁾	544
Portfolio Companies	240
	(€m)

NAV Discount	47%
NAV per Share	52.1 €
NAV	2,201
Real Estate & Other	72
Other investments ⁽¹⁾	167
Financial investments, trading & liquidity	205
Private Equity	239
Portfolio Companies	1,518
	(€m)

NAV Discount	44%
NAV per Share	50.6 €
NAV	2,141
Real Estate & Other	68
Other investments	135
Financial investments, trading & liquidity	274
Private Equity	253
Portfolio Companies	1,411
	(€m)

Dividends paid from Dec '17 to '24

Decrease due to sale of AGN Energia

Variation vs Dec-2023 (+€ 69 m): +€ 100 m from disposal of AGN Energia

+€ 21 m from disposal of FiberCop

+€ 49 m of dividends received

+€ 26 m of other items

365

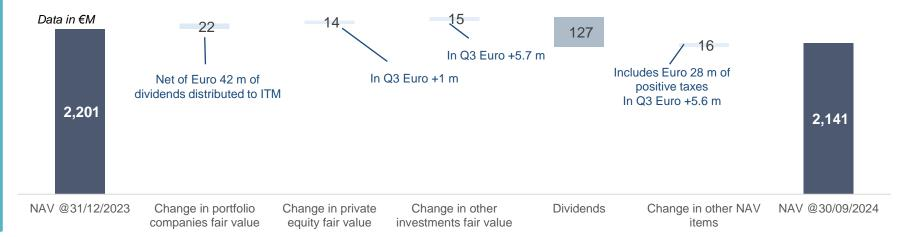
-€ 127 m of dividend distribution

Note: NAV net of treasury shares, discount calculated as of NAV's date

⁽¹⁾ From 31 December 2022 Listed Participations are included in Other investments

NAV dynamics

NAV of Euro 2,141 m as of September 2024, Euro +67 m or +3.0% from December 2023 (adjusted for dividend distribution of Euro 127 m), mainly effect of increase in fair value of portfolio companies (Euro +22 m), other investments (Euro +15 m) and private equity funds (Euro +14m), and positive contribution from holding costs, taxes and trading income (Euro +16 m)



Performance of Portfolio Companies

- Industrial Portfolio Companies in the first nine months of 2024 reported **aggregated revenues and EBITDA both up by 8% YoY**, mainly influenced by the positive performance of Italgen followed by Santa Maria Novella and Casa della Salute
- Continuing growth of Caffè Borbone with revenues +10% and EBITDA -13% YoY due to increase in coffee price
- Strong growth for Santa Maria Novella (revenues +26% and EBITDA +28% YoY) thanks to inclusion of Japanese stores, good performance
 of DOS and e-commerce
- Lower revenues for Tecnica (-8% YoY) due to high comparison base, and lower EBITDA consequently
- Strong recovery for Italgen thanks to higher energy production and termination of negative regulatory effects (revenues +26% and EBITDA Euro +21m YoY)
- Continuing growth for CDS Casa della Salute with revenues +53% and EBITDA +71% YoY and Bene Assicurazioni (premiums +33%)
- Iseo lower revenues and EBITDA (both -4% YoY) recovering strongly in the last quarter from the delays in sales related to the new ERP system implementation
- Solid performance of Capitelli with revenues up by 5% YoY and EBITDA up by 32% despite high raw materials prices
- Strong recovery for SIDI Sport with revenues up by 23% YoY and improving EBITDA, still negative due to development costs
- Callmewine still impacted by post pandemic market demand normalization and weakness in discretionary consumption

Other events

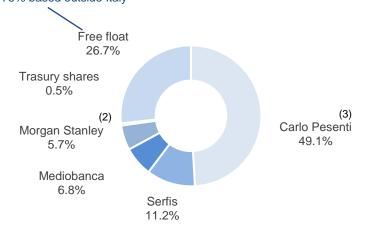
On May 6th 2024 Italmobiliare distributed an ordinary and extraordinary dividend of Euro 3.0 per share for a total amount of approx.
 Euro 127 m

Italmobiliare shareholding structure

- Major shareholder is the Pesenti family
- Italmobiliare Board of Directors composed by 12 members, majority of independent directors, in office until the approval of 2025 results

SHAREHOLDING STRUCTURE(1) ----

Mainly represented by institutional investors, of which 75% based outside Italy



BOARD OF DIRECTORS

L. Zanetti (Chairman)

> L. Strazzera (Deputy Chair)

C. Pesenti (CEO)

R. Pesenti

G. Bonomi

M. Cartia d'Asero

V. Casella

M. Cipelletti

E. Fornero

P. Ruffini

L. Minoli

C. Palmieri

Independent
Director according
to CLF
(Consolidated Law
on Finance)



Indipendent Director according to the Code of Corporate Governance and CLF (Consolidated Law on Finance)



Non-executive Director

- (1) As of October 2024
- (2) Servicing equity swap instruments
- (3) Indirectly through Efiparind BV, Efiparind BV & CIE SCPA, Cemital Privital Aureliana S.p.A. and with a fiduciary header to CFN Generale Fiduciaria S.p.A. for 48.045% and directly, on a personal basis for 1.031% of the share capital.



Graduated with honours from Bocconi University, where she is Associate Professor with tenure of Corporate Finance as well as Research Fellow of the Baffi Research Centre and Academic Director of the Bachelor Degree in Economics and Finance.

Previously, she was Director of the Master of Science in Finance at Bocconi University, Visiting Scholar at both the MIT (Massachusetts Institute of Technology) and the LSE (London School of Economics and Political Science).

Chairman

LAURA ZANETTI She is a Certified Public Accountant, Registered Auditor and Director of various leading companies.

> She currently serves on the Board of Directors of WeBuild S.p.A., a listed company and a leading global player in the construction of large-scale complex infrastructures, and of Allianz Bank Financial Advisors S.p.A., an Italian bank of the Allianz Group that provides investment services to private clients.

> She was a member of the Board of Directors of Italcementi S.p.A., among the major global players in the building materials sector, and, between 2012 and 2015, of Alerion Clean Power S.p.A., one of the leading Italian renewable energy operators.

> She is a member of the Executive Committee and the Board of Assonime.

> She is the author of many articles on corporate governance, corporate finance and company valuations.



CARLO PESENTI **CEO**

Degree in Mechanical Engineering - Milan Polytechnic.

Master in Economics & Management - Bocconi University, Milan.

Since 1999 he has been a member of the Board of Directors of Italmobiliare, an investment holding company listed on the Milan Stock Exchange. In 2001 he was appointed Chief Operating Officer and in May 2014 he became Chief Executive Officer. During his career he served for more than a decade, till 2016, as CEO of Italcementi.

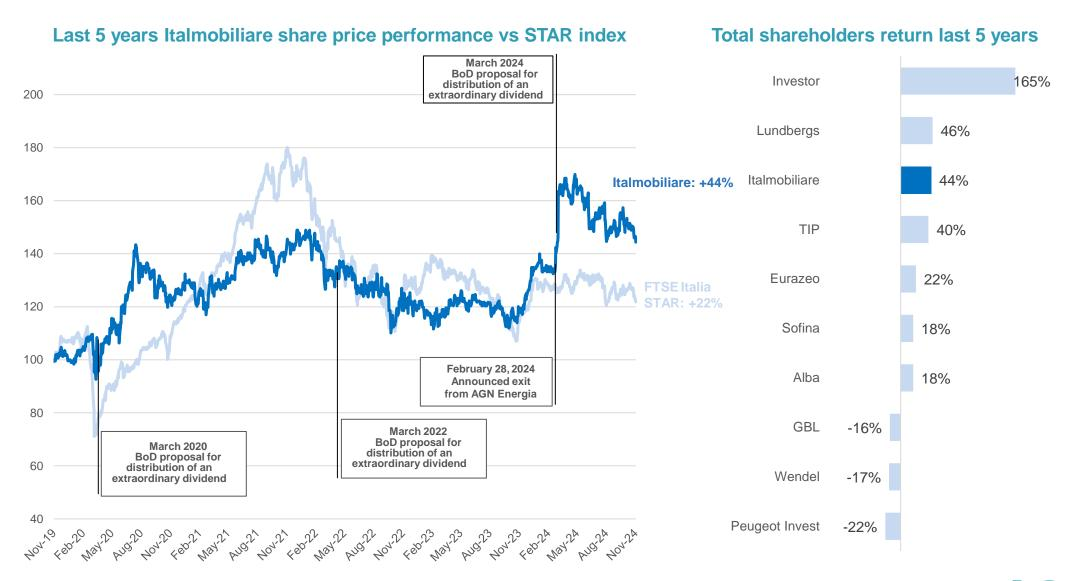
Along with the positions held in the Italmobiliare Group, he has also been a member of the Boards of Directors of leading listed companies such as Unicredit S.p.A., RCS S.p.A. and Mediobanca S.p.A. for several terms of office.

He is currently Chairman of Officina Profumo-Farmaceutica di Santa Maria Novella S.p.A. and is a member of the Board of Directors of Clessidra Holding S.p.A., Tecnica Group S.p.A. and Caffè Borbone S.r.l. (Italmobiliare Group portfolio companies). He is also a member of the Board of the San Patrignano Onlus Foundation.

Former Vice-President of Confindustria (2014-2016), he is a member of the Advisory Board of Assolombarda. He is a member of the Board of ISPI and Co-Chairman of the Italy-Thailand Business Forum.

He is Chairman of the Pesenti Foundation, which promotes interaction between profit and non-profit organisations for the diffusion of a culture of innovation to generate projects and activities in the social, environmental and cultural sectors.

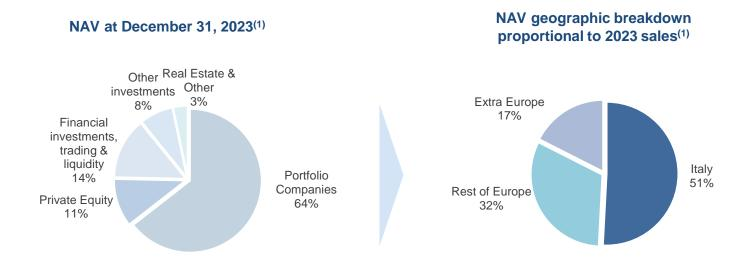
Italmobiliare share price performance | Last 5 years



Risk management

Italmobiliare periodically performs an integrated analysis of the main risk factors and related mitigation measures

- Portfolio risk analysis:
 - main risk indicators (VaR, CVaR and recovery time) are aligned with the average risk indicators of the global equity index
 - well diversified portfolio with a balanced degree of correlation of the different components
- Italmobiliare and each of the portfolio companies periodically monitor and analyze specific risk factors and identify precise actions for risk mitigation and hedging
 - Risk factors analyzed: capital markets, regulatory, sustainability, climate change, country and currency exposure, commodities, inflation, supply chain, technological disruption, rates, economic cycle, cybersecurity, etc.
- Exposure to different country/area risks: the NAV distribution proportional to the geographic diversification of sales shows a good level of diversification out of Italy (~50% of NAV linked to sales abroad)



(1) Pro-forma excluding AGN Energia

Italmobiliare: Overview

ESG approach

Investment Portfolio

Focus on portfolio companies

Exits

Closing remarks

Commitment to sustainable transition and value creation





Italmobiliare adheres to the **United Nations Global Compact**, the world's largest strategic sustainability initiative, by sharing, supporting and applying in its sphere of influence the fundamental Ten Principles of the Global Compact and by actively contributing to the achievement of the United Nations' **Sustainable Development Goals**.











Among these, **six SDGs** are set as a common strategic reference for value creation, in addition of those specific to the businesses of the portfolio companies

In support of

WOMEN'S EMPOWERMENT PRINCIPLES

Established by UN Women and the UN Global Compact Office

Italmobiliare has signed and promotes the **Women Empowerment Principles** explicitly referred to in the Codes of Ethics of the holding company and all the portfolio companies



Italmobiliare adheres to the **Science Based Targets initiative (SBTi)**, committing to set near- and long-term company-wide emission reductions in line with science-based net-zero

More info on Italmobiliare group sustainable approach and performance on the annual sustainability report.

ESG strategy, actions and ratings

ESG strategic guidelines

The foundation for Holding and Portfolio Companies	GOVERNANCE E VALUE CHAIN Adoption of Code of Ethics and Sustainability Policies, with application extended to the entire value chain.	CLIMATE STRATEGY Analytical monitoring of carbon footprint and SBTi objectives.	HEALT, SAFETY AND WELLBEING Actively supporting people in addressing emerging social challenges.	GENDER AND HUMAL CAPITAL DEVELOPMENT Adoption of the Women Empowerment Principles (WEPs) and inclusive growth of competences.
Next challenges	100% of Portfolio Companies adopting ESG prequalification models for all suppliers.	100% of Portfolio Companies with with validated SBTi objectives.	100% of Portfolio Companies with a full culture of safety as an ethical and business efficiency model.	100% of Portfolio Companies adopting a people development plan aimed at growth, inclusion and gender equality.

ESG ratings











ESG Rating 82° percentile

ESG Risk Rating "Negligible risk"

CDP Climate Change "C - Awareness"

ESG Score 75/100

ESG Ranking 93%

ESG-driven approach to portfolio value creation

Active ownership of Portfolio Companies through dialogue, transparency and continuous support towards the integration of environmental, social and governance success levers into the business strategy

PRE-INVESTMENT **SCREENING**

EXCLUSION LIST

Weapons

Coal

Unconventional oil and gas "Conflict minerals" and others

Recreational drugs

Nuclear energy

Gambling

GMOs and cloning

Pornography

Tobacco

POSITIVE SCREENING

Capability to contribute to SDGs

ESG DUE DILIGENCE

Through the entire value chain, including climate risk and taxonomy alignment assessment

1° Year

INTEGRATION

IMPRINTING

Diverse and qualified BoD **UN Global Compact** Women's Empowerment Principles 100% renewable energy

GOVERNANCE

Code of Ethics Sustainability Policies Business integrity model (231) **Supplier Charter** ESG section of website

STRATEGY

Materiality Analysis **ESG & SDGs Rating** Gap analysis **ESG Plan**

ENVIRONMENT

VALUE CREATION

2° Year +

Decarbonization strategy (SBTi) Renewable or recycled materials Responsible packaging Biodiversity conservation

SOCIAL

Health, safety and well-being Continuous training Career management Product/service stewardship Investments for the community

Diversity, equity and inclusion

GOVERNANCE

Sustainable sourcing Certified management systems **ESG** Rating Sustainability Report

EXIT OR NEW CYCLE

ESG INFO

Transparency on ESG performance and on sustainable transformation achieved

MISSION LOCK

Search for buyer that could continue the ESG process

Continuous coaching, training and managerial support to all Portfolio Companies

Monitoring, data collection and reporting aligned with Group's best practices and legal requirements (NFRD/CSRD, GRI/ESRS, TCFD, Taxonomy, SFDR)

Leading KPIs highlight contribution to Sustainable Development Goals

		2019	2020	2021	2022	2023	Target 2025
5 EQUALITY	GENDER EQUALITY Women in managerial positions % of women in middle and top management positions	19%	22%	33%	31%	35%	>40%
8 DECENT WORK AND ECONOMIC GROWTH	DECENT WORK Injury frequency rate Work injuries that caused >24h absence from work per million worked hours	6.0	4.8	4.3	3.3	4.8	0
12 RESPONSIBLE CONSUMPTION AND PRODUCTION	RESPONSIBLE PRODUCTION Responsible resources: raw materials % of renewable or recycled materials out of the total materials used	30%	46%	90%	90%	91%	>80%
13 CLIMATE ACTION	FIGHTING CLIMATE CHANGE Carbon intensity CO ₂ emissions direct (Scope 1) and indirect (Scope 2) per million euro of revenues	88	79	23	13	13	SBTi *
16 PEACE, JUSTICE AND STRONG INSTITUTIONS	BUSINESS INTEGRITY Companies with formalized instruments to combat offenses % of Portfolio Companies that adopted 231 Organization and Control Model	100%	83%	88%	100%	100%	100%
17 PARTMERSHIPS FOR THE GOALS	PARTNERSHIP FOR SUSTAINABILITY Companies with reference identity documents for ESG engagement % of Portfolio Companies with Code of Ethics explicitly oriented towards sustainability and advanced Sustainability Policies	60%	67%	100%	100%	100%	100%

Consolidated ESG performance refers to Italmobiliare and majority-controlled Portfolio Companies; variation of metrics is influenced also by change in consolidation perimeter.

^{*} Target 2025 has been embedded in the wider set of decarbonization targets under the commitment taken with the Science Based Targets initiative.

Italmobiliare: Overview

ESG approach

Investment Portfolio

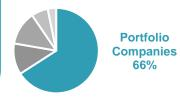
Focus on portfolio companies

Exits

Closing remarks

Portfolio companies

Strategy: Ebitda growth, organic and M&A business expansion, low leverage



	Date of entry	Sector	Strategy and drivers	Financials 2023 (€m): Revenues (YoY % var.) EBITDA (% margin) Leverage NFP/EBITDA	Revenues breakdown by geography
Caffè Borbone BORBONE	May-2018	- Coffee	 Organic growth in an expanding market Development of international markets 	300 (+14%) 80 (27%) Net cash	92% ITA
Tecnica (40%)	Nov-2017	Sport equipment	Support to organic growth, product/brand portfolio enhancement, group structure optimization, margins and cash flows improvement	540 (-4%) 91 (17%) 1.7x	93% Abroad
Santa Maria Novella (95%)	Jan-2020	Perfumes and cosmetics	 Accelerating international expansion of an iconic brand Product portfolio development and consolidation of brand awareness 	56 (+21%) 16 (28%) 0.1x	64% Abroad
CDS - Casa della Salute (86%)	Dec-2020	Outpatient healthcare clinics	Accelerating network expansion through new openings and bolt-on acquisitions	43 (+32%) 9 (20%) n.m.	100% ITA
Italgen (100%)	Jun-2016	 Hydro and renewable energy 	 Resilient yield play, efficiency, market consolidation, green/brown field projects Portfolio hedge on energy costs 	57 (+14%) 13 (22%) 2.7x	100% ITA
ISEO (39%)	Oct-2018	Access control and locking solutions	 Partnership with entrepreneurs to support organic and M&A growth Acceleration in the digital and electronic space 	160 (-2%) 17 (11%) 2.6x	76% Abroad
Bene Assicurazioni (19.99%)	Apr-2022	Insurance	Support organic growth also through agency network expansion	222 (+30%) ⁽¹⁾	100% ITA
Capitelli (80%)	Dec-2019	• Food (ham)	Support organic growthMarket consolidation	22 (+17%) 4 (16%) 0.0x	100% ITA
Callmewine Callmewine (81%)	Dec-2020	Wine e-commerce	Support organic growth and international expansion	14 (-16%) -1.8 (n.m.) n.m.	90% ITA
SIDI Sport (100%)	Oct-2022	Sport equipment	 Support organic growth and international expansion Enhancement of managerial team Product portfolio development and brand consolidation 	24 (-28%) -0.5 (n.m.) n.m.	90% Abroad

Selected other investments: co-investments with return opportunities

Main investments	Sector	Investment partner	Profile
ARGEA	Wine	Clessidra Private Equity	 Largest Italian wine producer and exporter with €450m of revenues (90% abroad) and an asset-light business model focused on brand and distribution In 2021 add-on of Mondodelvino and in 2023 add-on of Zaccagnini
impresoft	IT services & software	Clessidra Private Equity	Provider of IT & software services and digital solutions to SMEs
† FARMAGORÀ	Pharmacy	Management team	Aggregator in the retail pharmacy industry

Private Equity

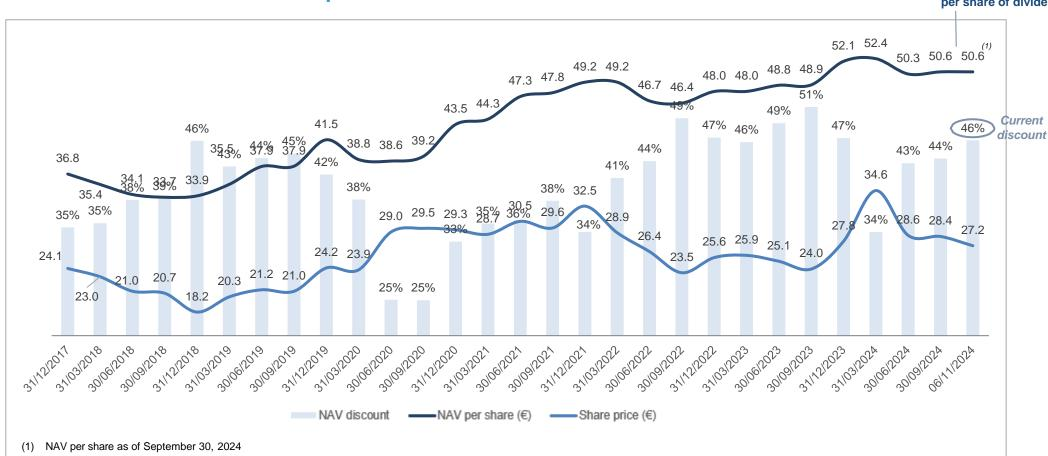
Strategy: global multi-industry reach and complementarity with investment portfolio



Category	Strategy	Funds	Share of total NAV
Clessidra funds	Italy mid-cap LBO Italy Unilkely-to-pay Italy Private Debt	CLESSIDRA Fund III Fund IV CLESSIDRA Capital Credit SGR Restructuring Private Debt	~40%
Third-parties funds	Mid-large cap LBO US and Europe	BDT CAPITAL LIG J DAB Consumer Partners	~40%
	Venture capital and early stage US and Europe	ISEMER CONNECT STAR STAR VISIONARIES	2007
	Growth capital US and Europe	ICONIQ CAPITAL PARTNERS expedition	~20%

NAV per share and **NAV** discount evolution

Since end of 2017 distributed Euro 8.7 per share of dividends



- NAV is calculated according to the following methodologies for each of the main asset class:
 - Private participations (portfolio companies): at financial year-end valuation by an independent expert based on market multiples or other methodologies;
 valuation is also updated on the basis of June interim report
 - Private equity investments: valued at NAV of each fund updated every guarter
 - Listed participations: value at market price at each reference date

Italmobiliare: Overview

ESG approach

Investment Portfolio

Focus on portfolio companies

Exits

Closing remarks

Caffè Borbone (60%)

Entry: May 2018

BORBONE

ROFILE

EVENUES BREAKDOWN

Caffè Borbone, based in Naples, is the main producer of single-serve coffee in Italy in volumes as well as the market leader for capsules compatible with Lavazza® and Nestlé Nespresso® and Nescafé Dolce Gusto® systems*

Caffè Borbone has achieved an impressive growth thanks to the excellent price / quality ratio and to its focus on coffee capsules and pods, a fast-growing market that has changed consumer habits

Caffè Borbone has developed a strong brand awareness at a national level with further growth potential in the North of Italy, in the modern trade channel, and abroad, where the company has still a limited presence

*All registered trademarks, product designations or brand names used in this document are not owned by Caffè Borbone nor by any company associated with it

ODUCT

2

Δ.

S

Paper Pods







Coffee beans



Moka coffee



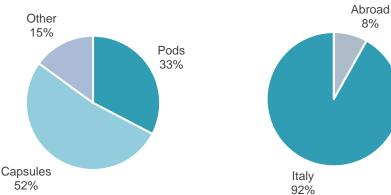
Capsules compatible

with Lavazza and Nestlé

(Nespresso and Dolce Gusto) systems

BY PRODUCT BY COUNTRY

Abro



Note: 2023 data; unaudited management account

KEY FINANCIALS

(€ m)	2017	2018	2019	2020	2021	2022	2023	9M24
Revenues	93.6	135.2	172.6	219.3	252.9	262.7	300.4	243.1
YoY % var.	+30%	+44%	+28%	+27%	+15%	+4%	+14%	+10%
EBITDA	20.3	33.7	52.0	75.1	83.1	68.5 ⁽¹⁾	79.7	50.6
% margin	22%	25%	30%	34%	33%	26%	27%	21%
Net income	13.7	16.5	34.2	90.5	63.5	38.8	48.0	/
Dividends			8	20	30	50	30	50
Net debt (cash)	(27.3)	51.2	31.6	11.8	(8.0)	20.6	(17.1)	54.4

Note: FY 2017 drawn up in accordance with Italian accounting standards and from 2018 in accordance with IFRS

(1) Adjusted for non recurring costs for €2.7m

Margins reduction due to raw materials inflation

Increase due to inclusion of acquisition financing

Increase also due to inventory absorption for high coffee prices

Officina Profumo-Farmaceutica di Santa Maria Novella (95%)

Entry: January 2020

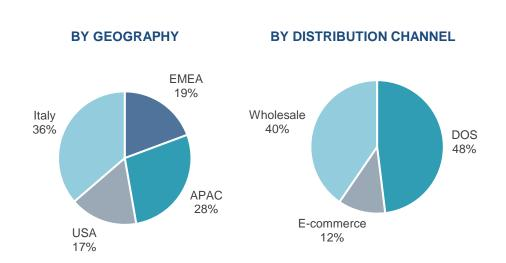


Officina Profumo-Farmaceutica di Santa Maria Novella produces and distributes luxury fragrances and cosmetic products under its own brand

The company is headquartered in Florence with roots in the oldest pharmaceutical laboratory in Europe founded by Dominican friars with a history dating back to the 13th century

A rich tradition and strong heritage contributed to the creation of an iconic and unique brand with a wide portfolio of products distributed through a network of mono-brand and wholesale stores in Europe, USA and Asia and own e-commerce website

The company is increasing its focus on DOS and distribution partnerships, in 2023 it has bought back the distributor in Venice and the distribution business in Japan with 16 POS (effective in 2024) and has signed a distribution agreement for the UAE. Further DOS openings are planned in Paris, London and USA



Note: 2023 data; unaudited management account

Historical store in Florence



Fragrances and perfumes

PRODUCTS

AND

S

STORE

S

4

S

4

Z

ш

>

X E

Skin and body care



DOS in Milan



Candles and home fragrances

Other products





(€ m)	2019	2020	2021	2022	2023	9M24
Revenues	31.1	22.6	30.0	46.6	56.2	47.1
YoY % var.	+4%	-27%	+33%	+55%	+21%	+26%
EBITDA	12.4	5.2 ⁽¹⁾	8.2	11.3	15.7	12.8 ⁽²⁾
% margin	40%	23%	27%	24%	28%	27%
Net income	10.3	(0.1)	2.5	4.7	6.5	
Dividends				8.0		
Net debt (cash)	(19.2)	(10.1)	(14.8)	(5.8)	1.9	8.1

Note: 2018 consolidated management accounts including San Carlo S.r.I.; 2019 accounts drawn up in accordance with Italian accounting standards and reclassified according to ITM policies; from 2020 accounts in accordance with IFRS

- (1) Adjusted for non recurring items for €2.2m
- (2) Adjusted for non recurring items for €0.8m

Variation due to application of IFRS16

Ш

ш

Tecnica Group (40%)

Entry: November 2017

GROUP

ш 0

AKDOWN

2 m

ш

Tecnica Group is the main Italian group active in the sport sector being the leading manufacturer of outdoor footwear and ski equipment

The group has collected a portfolio of brands that includes some of the industry's historic names: Tecnica (ski boots and footwear), Nordica (skis and boots), Moon Boot (footwear), LOWA (trekking shoes), Blizzard (skis) and Rollerblade (inline skates)

Tecnica is a multinational group that generates over 90% of its sales abroad and its production plants are located in Germany, Austria, Hungary, Slovakia and Ukraine

PRODUCTS AND BRANDS



All-season

Ski equipment



BY GEOGRAPHY	BY PRODUCT	AL
RoW 32%	Other Moon Boot and 1% skates 14% Ski equipment 40% Europe 61%	

Note: 2023 data; unaudited ma	anagement account
-------------------------------	-------------------

ഗ (€ m)	2017	2018	2019	2020	2021	2022	2023	9M24
Revenues	368.0	398.5	424.0	382.5	463.8	561.0	540.3	328.9
YoY % var.	+8%	+8%	+6%	-10%	+21%	+21%	-4%	-8%
Z EBITDA	31.4	37.7	/ 59.6	59.4	82.9	94.5	91.2 ⁽²⁾	41.3
₹ % margin	9%	10%	14%	16%	18%	17%	17%	13%
Net income ⁽¹⁾	0.9	5.4	11.3	8.4	41.2	44.8	26.2	
Dividends						8.0	10.0	6.0
Ⅲ Net debt (cash)	125.6	113.4	221.1	171.1	127.5	139.3	156.0	229.9

- (1) Excluding minorities until 2020
- (2) Adjusted for non recurring costs/for €7,1m

EBITDA adjusted: €59.6m

- + IFRS16 adoption €5.2m
- Non recurring items €3.9m
- Riko full year pro-forma adj €9.4m EBITDA reported: €51.5m

Increase due to:

- adoption of IFRS16 (€37m)
- Riko-Lowa minorities acquisition (€86m)

Italgen (100%)

Entry: June 2016



ROFILE

Italgen is a producer and distributor of electricity from renewable energy sources, it manages 30 hydropower plants and 5 photovoltaic plants, over 300 km transmission lines in northern Italy

A pipeline of further 80 MW of solar and wind projects are currently under development

Italgen is strongly committed to sustainability, it operates in full compliance with the environment and has obtained the most relevant certifications: ISO 9001, 14001 and EMAS (Eco Management Audit Scheme)

Hydro





Installed capacity: 80 MW (100% renewable)

• Energy production potential: 325 GWh/year

- Equivalent households potentially supplied by Italgen: 120,000

Avoided CO2 emissions: 100,000 Tons/year

Hydro plants locations

Ш

ESENC

PR

GEOGRAPHICAL

NCIA

A Z

Ш



2022 and 2023 results mainly influenced by low level of production due to extraordinary low rainfall in the period 1H23 impacted also by temporary regulatory measures

(€ m)	2019	2020	2021	2022	2023	9M24
Revenues	34.4	30.2	45.3	50.0	56.8	49.9
YoY % var.	-5%	-12%	+50%	+10%	+14%	+26%
EBITDA	14.6 ⁽¹⁾	13.9 ⁽²⁾	24.3 ⁽³⁾	9.8	12.6	26.9
% margin	42%	46%	54%	20%	22%	54%
Net income	7.4	11.1	12.6	4.9	3.1	
Dividends	6.0	7.2	4.8	8.0	4.0	8.0
Net debt (cash)	20.1	10.2	18.7	29.6	34.4	38.0

(1) Adjusted for non recurring costs (€0.4m)

(2) Adjusted for non recurring revenues and costs (-€9,7m)

(3) Adjusted for non recurring costs (€1.3m)

CDS - Casa della Salute (86%)

Entry: December 2020

CDS
LA TUA CASA DELLA SALUTE

ROFILE

AKDOWN

ENUES

ш

CDS - Casa della Salute is an integrated operator of health centers, built around the concept that a wide array of high-quality private health services such as imaging diagnostics and physiotherapy can be provided at accessible prices and with short waiting lists

Company's growth is driven by a disruptive business model, based on advanced IT systems and state-of-the-art equipment, that allows high operational efficiency and prices close to national healthcare ticket

The company operates 26 healthcare centers and 5 analysis collection centers. Further network expansion is planned for 2024 and beyond

Dentistry 16% Surgery 11% Laboratory 5% Imaging diagnostic 27%

Note: 2023 data; unaudited management accounts

33 centers located in Liguria and Piedmont



ഗ (€ m)	2019	2020	2021	2022	2023	9M24
Centers n.	8	8	11	12	26	33
Revenues	11.7	16.5	25.8	32.5	42.8	45.9
YoY % var.	+105%	+41%	+56%	+26%	+32%	+53%
Z EBITDA	1.2	2.3 ⁽¹⁾	3.9 ⁽²⁾	6.5 ⁽³⁾	8.6(4)	7.6 ⁽⁵⁾
╙ % margin	10%	14%	15%	20%	20%	17%
> Net income	(0.2)	(0.6)	(8.0)	(1.7)	(3.7)	
Capex		2.6	15.4	20.0	25.1	
Net debt (cash)	6.2	16.5	34.3	44.5	66.3	85.0

Note: accounts drawn up in accordance with Italian accounting standards, 2020 accounts reclassified according to ITM policies

- (1) Adjusted for non recurring costs for €1.3m
- (2) Adjusted for non recurring costs for €1.4m

Ш

C

ESEN

PR

GEOGRAPHICAL

- (3) Adjusted for non recurring costs for €1.7m
- (4) Adjusted for non recurring costs for €3.5m
- (5) Adjusted for non recurring costs for €2.2m

Increase mainly due to application of IFRS16

Of which:

Bank net debt: €32.8 m Leasing liabilities: €34.2 m Shareholders' loan: €18 m



ш

Iseo Ultimate Access Technologies (39%)

Entry: October 2018



ISEO Ultimate Access Technologies, headquartered in Pisogne (Brescia, Northern Italy), is one of the main European producers of mechanical, mechatronic and digital solutions for access control and security

Since 2010, ISEO has developed digital solutions and innovative security systems for access control thanks to proprietary software and firmware and a dedicated research center

ISEO is the second player in the Italian market (13% market share) and has developed a significant presence abroad – also through acquisitions – in Europe, Asia, China, Middle East, South Africa and South America

In 2021 ISEO has acquired a majority stake in Sofia Locks a PropTech company specialized in cloud native access control solutions

Mechanical products

0 2 Δ.

S

C





Panic devices

Padlocks





Connected



Electronic and digital connected

solutions



Argo

Connected

Smart



Motorized electronic smart lock

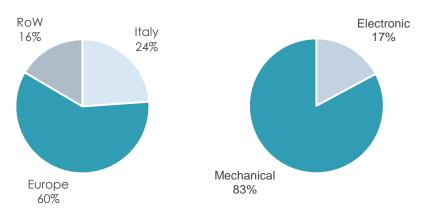
Mechatronic key and cylinder

Cylinders

External locks

Door closers

BY GEOGRAPHY BY PRODUCT TYPE



Note: 2023 data; unaudited management accounts

S	(€ m)	2018	2019	2020	2021	2022	2023	9M24
AL	Revenues	136.7	142.7	128.4	152.5	163.3	159.7	111.6
<u></u>	YoY % var.	-4%	+4%	-10%	+19%	+7%	-2%	-4%
Z	EBITDA	15.0	18.7 ⁽¹⁾	16.7 ⁽²⁾	22.4	21.8 ⁽³⁾	16.9	9.3
Z	% margin	11%	13%	13%	15%	13%	11%	8%
ш	Net income	5.3	6.1	4.1	12.0	10.1	4.2	
EY	Dividends		1.2	1.2	3.5	10.0	5.0	
	Net debt (cash)	43.7	34.6	19.7	16.9	38.8	43.4	56.9

- (1) Adjusted for non recurring costs of €3.4m
- (2) Adjusted for non recurring costs of €3.0m
- (3) Adjusted for non recurring costs of €1.3m

2024 results impacted by sales delays and non recurring costs due to new ERP implementation



SIDI Sport (100%)

Entry: October 2022

0

AKDOWN ш SIDI Sport is an Italian Company recognized globally as leader in the production of cycling shoes and motorcycling boots, becoming co-protagonist of extraordinary victories that inscribed the legend of these sports

SIDI is an iconic and international brand, famous for the high quality of its products which are used by the most important professional and amateur athletes all over the world

Almost 90% of the sales are generated abroad thanks to a global distribution network

BY GEOGRAPHY

S C 0







Motorcycling





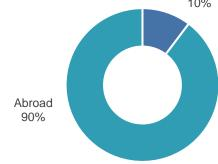








Italy 10%



Note: 2023 data

4 C Z 4 Z ш ш

(€ m)	2019	2020	2021	2022	2023	9M24
Revenues	28.0	28.6	37.9	33.2	23.8	20.3
YoY % var.	-1%	+2%	+33%	-12%	-28%	23%
EBITDA	3.2	5.0	7.4	4.0(1)	(0.5) ⁽³⁾	(1.2)
% margin	11%	17%	20%	12%	n.m.	n.m.
Net income	2.0	3.4	4.7	1.5	(6.5)	
Net debt (cash)	(13.9)	(16.4)	(18.9)	/ 19.7 ⁽²⁾	10.6	14.2

Note: accounts drawn up in accordance with Italian accounting standards

- (1) Adjusted for non recurring costs for €0.3m
- (2) Includes net debt of holding company FT4 (3) Adjusted for non recurring costs of €2.2m

Increase due to Includes capital increase of €15m inclusion of acquisition financing

2023 and 2024 impacted also by higher HQ costs and sales & marketing expenses



Ш

ANCE BRANCHES

0

2

Bene Assicurazioni (19.99%)

Entry: April 2022



Bene Assicurazioni is an insurance technology company founded in 2016 and specialized in the non-life insurance retail market with a focus on the motor segment

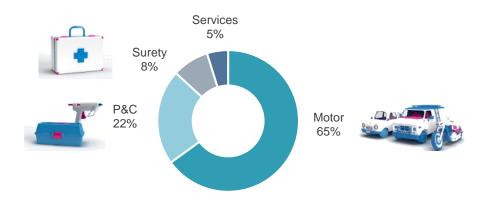
The company is characterized by the high level of automation and digitization of all business processes and the flexibility of the application architecture that allows a lean, efficient and scalable business model, not comparable to incumbents' operations

Bene Assicurazioni pursues an omnichannel distribution model which combines a network of agents with online direct sales on both the proprietary website bene.it, aggregators and B2B partnerships

Italmobiliare invested alongside the founder and entrepreneur Andrea Sabìa to support a growth story during its phase of expansion, that has seen the company exceed in just four years of operation the threshold of Euro 100 million of gross premiums and more than doubled in the subsequent three years

Ш

GROSS WRITTEN PREMIUMS BREAKDOWN



S	(€ m)	2017	2018	2019	2020	2021	2022	2023	9M24
7	Premiums ⁽¹⁾	9.4	44.3	73.1	100.1	136.3	170.7	222.1	198.2
	YoY % var.	n.a.	+371%	+65%	+37%	+36%	+25%	+30%	+33%
	Underwriting result	(2.7)	(1.5)	0.9	3.4	5.6	4.6	6.8	
Z	% margin	-28.7%	-3.4%	1.2%	3.4%	4.1%	2.7%	3.1%	
Œ,	Net income	(2.4)	(1.7)	0.1	2.2	3.0	0.2	5.2	

(1) Bene Assicurazioni excluding FIT

The company was founded in 2016 and 2017 was the first year of operations

Note: 2023 data; unaudited management accounts

Entry: December 2019



ш

CI

0 0 Capitelli, based in the province of Piacenza, is active in the production and sale of cooked ham and other cured meat products characterized by high quality and product excellence that are distributed under the brand "Capitelli"

The company reinvented the cooked ham launching its flagship product "San Giovanni", made with selected meats and with a unique craft production process, that has recently received a prestigious quality award from the Espresso's "Guida Salumi d'Italia"

The main customers of the Company are modern trade retailers, and the growth experienced by Capitelli in last years has been reinforced by consumer trends towards artisanal and high-quality food products

Cooked ham "San Giovanni"





Other cured meat products





S
_
A
<u></u>
Z
A
Z
Œ,
>
ш
¥

(€ m)	2019	2020	2021	2022	2023	9M24
Revenues	14.0	14.8	17.5	19.2	22.4	17.2
YoY % var.	+21%	+6%	+18%	+10%	+17%	+5%
EBITDA	3.8	4.0 ⁽¹⁾	3.9	2.8	3.5	3.2
% margin	28%	27%	22%	15%	16%	19%
Net income	3.1	2.2	3.1	1.3	1.7	
Dividends		8.6	2.0	5.0	1,5	2.5
Net debt (cash)	(10.3)	(3.7)	(2.1)	1.4	0.0	0.3

Note: accounts until 2018 drawn up in accordance with Italian accounting standards

(1) Adjusted for non recurring costs (€0.2m)

2022, 2023 and 2024 margin impacted by high raw materials prices

Callmewine (81%)

Entry: December 2020

Callmewine

ш 0

1

0

Callmewine.com is of the leading Italian e-commerce website for wine & other alcoholic products, it offers an extensive catalogue of around 10,000 labels, ranging from famous, global wine brands to small, niche producers

The company, founded in 2010, has been able to leverage on the greater consumers' propensity to buy products online thanks to the combination of digital competence and extensive knowledge of Italian excellence in the wine sector

Callmewine has managed to reach a growing public thanks to its wide selection of wines and to the ease of use & contents of the website, that help and guide consumer's choice

At the end of 2020 it has launched the French and German versions of the website, first steps towards international expansion, and in 2023 entered the UK market with dedicated website, warehouse and product range

In 2023 Callmewine is one of the first e-commerce websites in Italy to reach carbon neutrality

> 12,000 SKU

Red wines

Other

Distillates

Champagne

Sparkling wines

White wines

U)
V
C
Z
V
Z
ш
>
Ш
¥

(€ m)	2019	2020	2021	2022	2023	9M24
Revenues	6.4	12.4	17.2	16.2	13.5	7.7
YoY % var.	+25%	+92%	+39%	-6%	-16%	-18%
EBITDA	0.4	0.5	(0.6) ⁽¹⁾	(1.6)	(1.8)	(1.3)
% margin	3%	4%	n.m.	n.m.	n.m.	n.m.
Net income	0.2	0.3	(8.0)	(1.5)	(1.7)	
Net debt (cash)	(0.1)	(4.8)	(3.5)	(1.1)	1.1	1.5

Note: accounts drawn up in accordance with Italian accounting standards, 2020 accounts reclassified according to ITM policies

(1) Adjusted for non recurring costs for €0.2m

Negative impact from increase in marketing and personnel costs

Decrease due to high consumption in the previous period induced by the lockdown

> Includes €1,4m of capital increase

0

ŭ

. «

_

Z

Ш

Σ

ഗ

ш

Z

EQUITY STRATEGY **PRIVATE** STMENT NVE:

Clessidra is the leading manager of Private Equity funds exclusively dedicated to the Italian market, since inception in 2003 has completed 26 transactions with equity investments of over € 2 bn, 28 add-ons and 22 exits

In 2019, Clessidra promoted a diversification strategy expanding the company's activities into alternative investments and today operates through three companies, Clessidra Private Equity SGR, Clessidra Capital Credit SGR and Clessidra Factoring, respectively specialized in private equity activities, in the private debt and Unlikely-to-Pay ("UTP") and factoring sectors

Italmobiliare is the anchor investor of the funds Clessidra Capital Partners 3, Clessidra Capital Partners 4, Clessidra Private Debt and Clessidra CRF

- Enterprise Value: €100 - 500 million

- Five core industries:



- Value creation themes:







in fragmented industries

In July 2024 exit from investment in L&S

In July 2024 announced the signing of two new investments in Molino Nicoli and Human Company







- Clessidra Restructuring Fund (CRF) invests in financial credits of Italian companies in temporary financial tension but with solid industrial fundamentals and has €350m of asset under management
- Clessidra Private Debt Fund finances industrial growth projects of performing companies, it has raised €180m of commitments
- In 2023 acquired Value Italy active in the management of private funds that invest in secured and unsecured distressed loans



- Clessidra Factoring offers its customers a series of specialized services in the financing and management of business receivables
- 1H 2024 results:
 - Turnover: € 416 m
 - Net income: € 1.9m
 - Lending portfolio: € 196 m

Italmobiliare: Overview

ESG approach

Investment Portfolio

Focus on portfolio companies

Exits

Closing remarks

Exit from AGN Energia (32%)

Entry: January 2019 Exit: February 2024



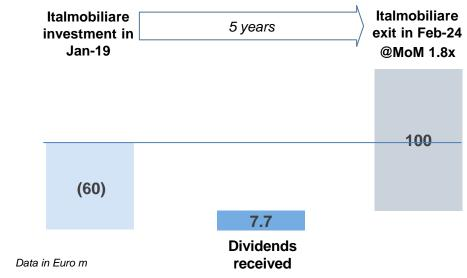
Italmobiliare invested on Autogas Nord, a leading Italian distributor of LPG, in January 2019 through a reserved increase in capital of Euro 60 m acquiring a 32% stake, which helped to finance the acquisition of the competitor Lampogas, doubling its size and becoming the second player in the Italian market under the name AGN Energia

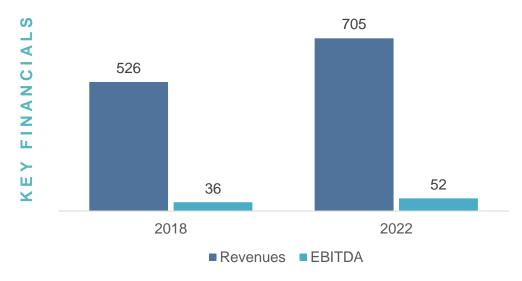
In just a few years, with the support of Italmobiliare, AGN Energia has been the protagonist of extraordinary development, consolidating the core business and expanding its scope of activity, becoming to all effects an energy multi-utility, active in the electricity and gas markets, in the provision of energy efficiency solutions and in the distribution of technical gases

A development demonstrated by the results: AGN Energia today employs over 550 employees and closed 2022 with Euro 705 m in revenues (from 526 m¹ in 2018), an EBITDA of Euro 52 m (from 36 m¹ in 2018) and a net income of Euro 19 m (from 8 m¹ in 2018). Autogas Nord before the acquisition had around 230 employees and revenues of Euro 260 m

In February 2024 Italmobiliare has exited the investment selling its equity interest in AGN Energia to the majority shareholder for Euro 100 m, approximately 20% more than the latest NAV valuation, with a capital gain of around Euro 40 m and a cash-on-cash return of 1.8x in five years

(1) Pro-forma consolidated figures





Data in Euro m
For 2018 pro-forma consolidated data

ш

Strategic divestments

Since 2017 Italmobiliare divested approx- Euro 1 bln of assets out of its direct holdings

38

Major divestments since 2017

Portfolio companies

2017 - 2019





- In 2017 sale of Bravosolution (e-procurement company 83% owned by Italmobiliare) to Jaggaer (backed by Accel-KKR) for a total EV of € 184 m
- Italmobiliare proceeds of Euro 114 m (o/w Euro 35 m reinvested in Jaggaer)
- In 2017 sale of 9.5% stake in Jaggaer alongside Accel-KKR to Cinven for Euro 91 m
- Total IRR of 48% and 2.4x MoM

2020 - 2021



- Sale of Sirap Group (100% owned food plastic packaging company) through four transactions with industrial players for a total EV of Euro 200 m (implied multiple of 10x EV/EBITDA)
- Total exit NAV of Euro 85 m

2024



- In February sale of 32% stake in AGN Energia (distributor of LPG and energy services), acquired in January 2019 for Euro 60 m, to the majority shareholder
- Italmobiliare proceeds of Euro 100 m (MoM 1.8x in 5 years)

Listed participations

2017-2019



- Sold entire stake directly held in Mediobanca (1.3% shareholding)
- Total cash-in: approx. Euro 105 m

2017-2024



- Sold the majority of shares held in Heidelberg Materials (from 2.9% to 0.05% shareholding)
- Total cash-in: approx. Euro 400 m

Co-investments

2023



- Sale of Florence Group (co-investment in Italian luxury textile manufacturing subcontractors) to Permira private equity fund
- Italmobiliare proceeds of Euro 78 m (IRR of 51% and MoM 2.5x in less than 3 years)

2024

 Sale of stake in CRM Casa della Piada (food company co-investment) with MoM ~2,5x return



 Sale of stake Fibercop (telecom fiber network coinvestment) with MoM ~2x return



Italmobiliare proceeds of Euro 30 m in total

Private Equity Funds

2019

Aksìa group

Sold stake in Aksia IV fund at NAV value for Euro 22 m

Italmobiliare: Overview

ESG approach

Investment Portfolio

Focus on portfolio companies

Exits

Closing remarks

- Largest listed investment holding focused on the Italian mid-sized companies
- Great business network, thanks to over 150 years of activity on the business community
- Attractive market fundamentals: Italian companies are undercovered by institutional investors and capital markets
- Long-term investor approach and focus on operational improvement as value creation driver with and ESG-driven approach
- Reputable brand within the Italian entrepreneurs community: full coverage of Italian entrepreneurship spectrum with a one-stop shop approach is a deal sourcing competitive advantage
- 6 Significant cash flow generation of Italmobiliare asset base and growth potential
- Proven and experienced management team, with long-term incentives scheme based on NAV, share price performance and ESG positioning improvement

Growth opportunities

Innovative investment platform

Dividend play

Information reported in this document (the "Document") has been compiled by Italmobiliare S.p.A. ("Italmobiliare" or the "Company") from public sources and no representation or warranty, express or implied, is made, given or accepted by or on behalf of Italmobiliare as to the accuracy, completeness or fairness of the information or opinions contained herein. Neither Italmobiliare nor any other person accepts any liability whatsoever for any loss arising from any use of, or otherwise in connection with, the Document.

The information set out herein may be subject to updating, revision, verification and amendment and such information may change materially. Italmobiliare undertakes no obligation to update or keep current the information contained in this document and any opinions expressed in them is subject to change without notice or revise its outlook or forward-looking statements, whether as a result of new developments or otherwise.

Forward Looking Statement

This Document may contain forward-looking statements. These statements are based on current expectations and projections about future events and, by their nature, are subject to inherent risks and uncertainties. They relate to events and depend on circumstances that may or may not occur or exist in the future, and, as such, undue reliance should not be placed on them. Actual results may differ materially from those expressed in such statements as a result of a variety of factors, including: continued volatility and further deterioration of capital and financial markets, changes in commodity prices, changes in general economic conditions, economic growth and other changes in business conditions, changes in laws and regulations and the institutional environment (in each case in Italy or abroad), and many other factors, most of which are beyond Italmobiliare control. Italmobiliare expressly disclaims and does not assume any liability in connection with any inaccuracies in any of these forward-looking statements or in connection with any use by any party of such forward-looking statements.

Not an Offer of Securities

The information provided in this Document is for informational purposes only and is not intended to be, nor should it be considered to be, an advertisement or an offer or a solicitation of an offer to buy or sell any securities. The information herein, or upon which opinions have been based, has been obtained from sources believed to be reliable, but no representations, expressed or implied, or guarantees, can be made as to their accuracy, timeliness or completeness. All opinions and information set forth herein are subject to change without notice. Past performance should not be taken as an indication or guarantee of future performance, and no representation or warranty is made regarding future performance. Before entering into any transaction, you should take steps to ensure that you understand and have made an independent assessment of the appropriateness of the transaction in light of your own objectives and circumstances, including the possible risks and benefits of entering into such transaction. You should also consider making such independent investigations by discussing the transaction with your professional tax, legal, accounting, and other advisors.

This Document is being delivered for information purposes only to a very limited number of persons and companies who are 'qualified investors' within the meaning of section 86(7) of FSMA purchasing as principal or in circumstances under section 86(2) of FSMA, as well as persons who have professional experience in matters relating to investments and who fall within the category of persons set out in Article 19 of the Financial Services and Markets Act 2000 (Financial Promotion) Order 2005 (the "Order") or are high net worth companies within the meaning set out in Article 49 of the Order or are otherwise permitted to receive it (together, the "Relevant Persons"). This Document is distributed only to and directed only at Relevant Persons and must not be acted on or relied upon by persons who are not Relevant Persons. Any other person who receives this Document should not rely or act upon it. By accepting this Document and not immediately returning it, the recipient is deemed to represent and warrant that: (i) they are a person who falls within the above description of persons entitled to receive the Document; (ii) they have read, agree and will comply with the contents of this notice; and (iii) they will use the information in this Document solely for evaluating their possible interest in acquiring securities of the Company. If you are in any doubt as to the matters contained in this Document (including whether you fall within the definitions of Qualified Investor or Relevant Person) you should consult an authorised person specialising in advising on investments of the kind contained in this Document. Any investment or investment activity to which this Document relates is available only to Qualified Investors and Relevant Persons.